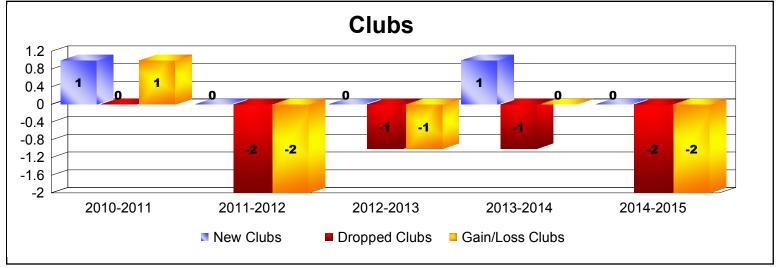
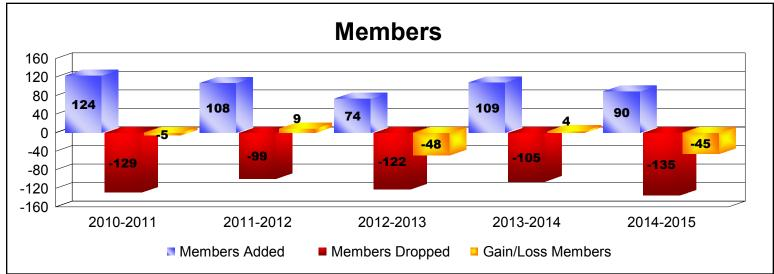
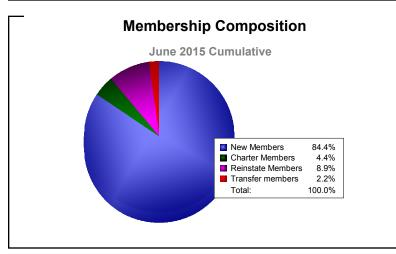
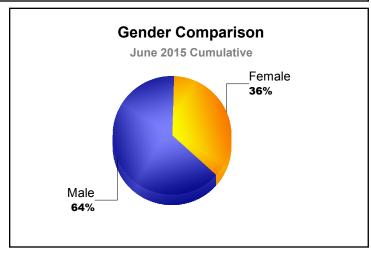
District O 5 As of June 2015 Cumulative

Year	New Clubs	Dropped Clubs	Gain/ Loss Clubs	New Members	Charter Members	Reinstate Members	Transfer Members	Total Member Added	Total Members Dropped	Gain/ Loss Members
2010-2011	1	0	1	96	20	4	4	124	-129	-5
2011-2012	0	-2	-2	105	0	2	1	108	-99	9
2012-2013	0	-1	-1	71	0	1	2	74	-122	-48
2013-2014	1	-1	0	75	24	10	0	109	-105	4
2014-2015	0	-2	-2	76	4	8	2	90	-135	-45
Average	0	-1	-1	85	10	5	2	101	-118	-17









MBR0065 Page 1 of 1 7/23/2015 9:12:42AM